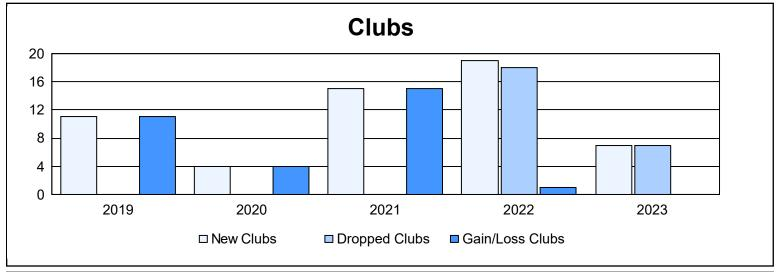
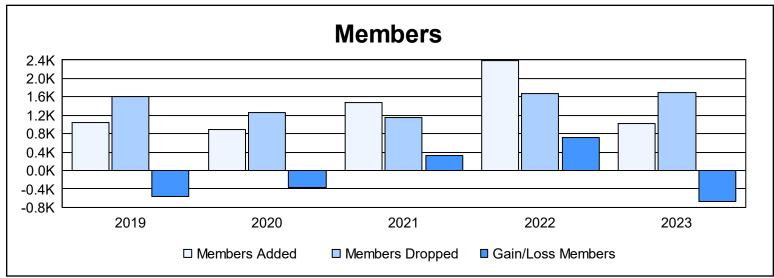
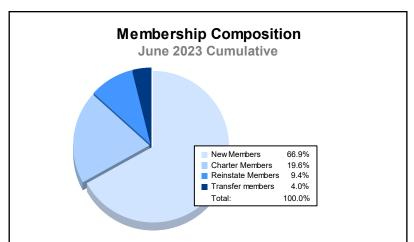
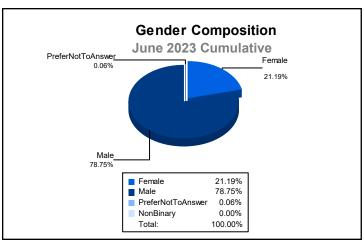
District 324 B As of June 2023 Cumulative

| Year | New Clubs | Dropped Clubs | Gain/ Loss Clubs | New Members | Charter Members | Reinstate Members | Transfer Members | Total Member Added | Total Members Dropped | Gain/ Loss Members |
|-----------|--------------|------------------|------------------------|----------------|--------------------|----------------------|---------------------|--------------------------|-----------------------------|--------------------------|
| 2018-2019 | 11 | 0 | 11 | 472 | 402 | 158 | 15 | 1,047 | 1,611 | -564 |
| 2019-2020 | 4 | 0 | 4 | 386 | 209 | 265 | 28 | 888 | 1,264 | -376 |
| 2020-2021 | 15 | 0 | 15 | 1,004 | 389 | 55 | 35 | 1,483 | 1,147 | 336 |
| 2021-2022 | 19 | 18 | 1 | 1,643 | 588 | 123 | 30 | 2,384 | 1,667 | 717 |
| 2022-2023 | 7 | 7 | 0 | 681 | 200 | 96 | 41 | 1,018 | 1,702 | -684 |
| Average | 11 | 5 | 6 | 837 | 358 | 139 | 30 | 1,364 | 1,478 | -114 |









MBR0065 Page 2 of 2 10/6/2023 2:54:08PM